


As of 30 April 2024

Monthly Fund Fact Sheets Diversified Funds





DIVERSIFIED FUNDS



Performance

Investment Objective

This is a multi-asset class Fund that offers diversification by investing across a number of asset classes both in New Zealand and internationally. The objective of the Fund is to deliver a total return (through a combination of income and capital growth) in excess of the Consumers Price Index (CPI) by 3% per annum, before fees, over the medium to long term.

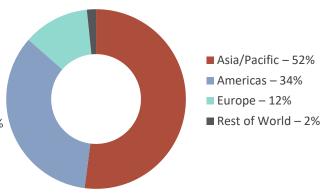
Rolling periods	1 month	3 months	1 Year	3 Years	5 Years	10 Years	Since inception
Mint Diversified Income Fund	-1.53%	-0.57%	4.11%	-0.11%	2.06%	n/a	3.57%
Composite Index*	-0.88%	1.02%	5.40%	-0.22%	2.30%	n/a	4.69%
Calendar Years	YTD	2023	2022	2021	2020	2019	2018
Mint Diversified Income Fund	-0.53%	7.36%	-8.73%	2.73%	5.56%	8.05%	2.99%
Composite Index*	1.06%	7.96%	-8.96%	-0.54%	6.69%	11.88%	3.95%

Performance returns greater than 3 months are per annum. Returns are after fees and before investor tax. Net after tax performance can be found in the latest Quarterly Fund Update, available on our website. *Details on the makeup of the Composite Index can be found in the Statement of Investment Policy and Objectives which is available on our website.

Asset Exposures

■ Fixed Interest – 68% ■ Australasian Equities – 18% ■ International Equities – 10% ■ Cash and Cash Equivalents – 4%

Geographic Diversification (1)



(1) Based on the revenue exposure of all equity holdings

Latest Risk Indicator

Potentially lower returns P			Potentia	ally higher	returns	
1	2	3	4	5	6	7
Lower risk Higher risk						

Key Fund Facts

Date of Inception:	31 August 2014
Fund Size:	\$71 million
Unit Price:	\$1.0028
Typical Asset Mix:	30% Growth/ 70% Income
Benchmark:	Composite Index
Yield to Maturity:	5.76%
Latest FX Hedging:	101%
Total fund fee:	0.95%



10 Largest equity positions

5 Largest bond issuers

Meridian Energy Limited	1.2%	Government of New Zealand	4.6%
Contact Energy Limited	1.2%	Meridian Energy Limited	4.4%
Infratil Limited	1.2%	Spark Finance Limited	4.1%
Telix Pharmaceuticals Limited	1.0%	Auckland International Airport Limited	3.7%
Fisher & Paykel Healthcare Corporation Limited	1.0%	Vector Limited	3.6%
Summerset Group Holdings Limited	1.0%		
CSL Limited	1.0%	_	
Skellerup Holdings Limited	0.9%		
Auckland International Airport Limited	0.9%	_	
Mainfreight Limited	0.9%		



Portfolio Manager, Marek Krzeczkowski MSc

Marek has over 16 years' experience in the investment sector focusing primarily on quantitative analysis, investment research and financial modelling. He arrived in New Zealand in 2016 from Edinburgh where he managed the Investment Research Team at Tcam Asset Management and was responsible for helping to formulate and implement the firm's investment strategy.

At Mint, Marek is the Portfolio Manager for the Multi-asset class funds. He is also responsible for Strategic and Tactical Asset Allocation.



DIVERSIFIED FUNDS



Performance

Investment Objective

This is a multi-asset class Fund that offers a diversified portfolio and aims to provide capital growth over the long term. The Fund invests primarily in New Zealand and international equities (including listed property if held) but will also hold cash and fixed interest securities. The objective of the Fund is to deliver returns in excess of the Consumers Price Index (CPI) by 4.5% per annum, before fees, over the medium to long term.

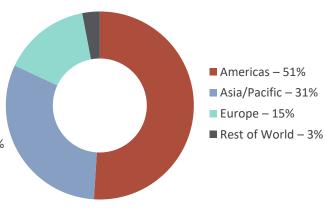
Rolling periods	1 month	3 months	1 Year	3 Years	5 Years	10 Years	Since inception
Mint Diversified Growth Fund	-3.25%	-0.09%	8.12%	1.30%	7.16%	n/a	7.77%
Composite Index*	-1.96%	3.51%	12.30%	2.55%	6.34%	n/a	7.87%
Calendar Years	YTD	2023	2022	2021	2020	2019	2018
Mint Diversified Growth Fund	1.82%	11.62%	-17.44%	17.64%	18.09%	15.02%	-0.16%
Composite Index*	4.25%	14.32%	-14.02%	10.79%	10.67%	21.85%	-1.76%

Performance returns greater than 3 months are per annum. Returns are after fees and before investor tax. Net after tax performance can be found in the latest Quarterly Fund Update, available on our website. *Details on the makeup of the Composite Index can be found in the Statement of Investment Policy and Objectives which is available on our website.

Asset Exposures



Geographic Diversification (2)



(2) Based on the revenue exposure of all equity holdings

Latest Risk Indicator

Potentially lower returns			Potentia	lly higher	returns	
1	2	3	4	5	6	7
Lower risk Higher risk						

Key Fund Facts

Date of Inception:	10 December 2018
Fund Size:	\$42 million
Unit Price:	\$1.4967
Typical Asset Mix:	80% Growth/20% Income
Benchmark:	Composite Index
Latest FX Hedging:	102%
Total fund fee:	1.18%



10 Largest equity positions

5 Largest bond issuers

Thermo Fisher Scientific Inc.	1.9%	Port of Tauranga Limited	1.3%
Martin Marietta Materials, Inc.	1.9%	Government of New Zealand	1.3%
Amazon.com, Inc.	1.8%	Spark Finance Limited	1.3%
Boston Scientific Corporation	1.8%	Meridian Energy Limited	1.2%
Schneider Electric SE	1.7%	Kiwibank Limited	1.0%
Visa Inc. Class A	1.7%		
Novo Nordisk A/S Class B	1.7%	_	
Microsoft Corporation	1.7%		
Danaher Corporation	1.6%	_	
Canadian National Railway Company	1.5%		



Portfolio Manager, Marek Krzeczkowski MSc

Marek has over 16 years' experience in the investment sector focusing primarily on quantitative analysis, investment research and financial modelling. He arrived in New Zealand in 2016 from Edinburgh where he managed the Investment Research Team at Tcam Asset Management and was responsible for helping to formulate and implement the firm's investment strategy.

At Mint, Marek is the Portfolio Manager for the Multi-asset class funds. He is also responsible for Strategic and Tactical Asset Allocation.



Responsible Investing

For additional information on our Responsible Investing activities, please refer to our website where you will find our Responsible Investing Policy, our Stewardship Policy, Proxy Voting Statistics and our Quarterly Sustainability Report: Responsible Investing | Mint Asset Management

Signatory of:









For more information on our Funds, please contact:

Level 29, SAP Tower 151 Queen Street, Auckland New Zealand

P 0800 646 833
E info@mintasset.co.nz
www.mintasset.co.nz

This document is intended solely for the information of the person to whom it was provided by Mint Asset Management Ltd. It is intended to provide information and does not purport to give investment advice. While the information contained in this document has been prepared all reasonable care, Mint Asset Management Ltd accepts no responsibility or liability for any errors or omissions or misstatements however caused. Except insofar as liability under any statute cannot be excluded. Mint Asset Management Ltd and its directors, employees and consultants do not accept any liability (whether arising in contract, in tort of negligence or otherwise) for any error or omission in this presentation or for any resulting loss or damage (whether direct, indirect, consequential or otherwise) suffered by the recipient of this presentation or any other person. Past performance is not necessarily a guide for future performance. Opinions constitute our judgement at the time of issue and are subject to change. Mint Asset Management Ltd is the issuer of the Mint Asset Management Funds. Further information about the Mint Funds is available in the product disclosure statement (PDS) on our website mintasset.co.nz.